



SORAA VIVID WITH WARM DIM

Warm dimming capabilities give designers flexibility to create warmer, more intimate environments. Color point mimics halogen from either 3000K or 2700K to 1800K, while 95 CRI and 95 R9 are maintained throughout the dimming range.

POINT SOURCE OPTICS™

Experience exceptional control featuring Soraa's signature Point Source Optics which create perfect beams, uniform color and sharp shadows.

SORAA VIVID COLOR™ AND SORAA NATURAL WHITE™

All Soraa VIVID lamps feature the right amount of spectral content from violet to deep red in every wavelength from 400nm to 700nm with with 95 CRI, 95 R9 and 100 Rw.

Soraa's whiteness methodology means we render white faithfully, matching or exceeding that of halogen and incandescent sources at 2700K and 3000K.

https://www.soraa.com/resources/tm30

ENERGY EFFICIENCY AND LONG LIFE

85% more energy efficient than standard halogen lamps Typical payback of one year or less Rated lifetime to L70: 35,000hrs

Warranty: 3yrs or 25,000hrs whichever comes first Warranty information: soraa.com/resources/legal

MR16

VIVID Warm Dim Series	410 – 430 lumens
Beam Angle Range	25°, 36°
Color Range	2700K – 1800K 3000K – 1800K
Application	Halogen replacement for indoor and outdoor applications



















HIGHLY COMPATIBLE

Geometrically compatible with standard fixtures and suitable for damp locations

This lamp is suitable for use in fully enclosed fixtures, subject to the maximum heatsink temperature limits stated in this data sheet. A list of qualified enclosed fixtures can be found at www.soraa.com/resources

Works with trailing edge and leading edge phase cut dimmers, 12V AC magnetic and electronic transformers and 12V DC transformers (see www.soraa.com/resources)

INTENDED USE AND APPLICATIONS

Intended for use in MR16 compatible recessed downlights, track lighting and other indoor and outdoor applications

Soraa lamps are designed to safely turn down in any thermal environment not conducive to minimum airflow or proper ventilation

CERTIFICATIONS

L/CUL Class 2 and non-Class 2, FCC Title 47 Part 15B, RoHS, CE







GENERAL SPECIFICATIONS

Form Factor **Operating Temperature** Width: 50.1mm (1.97") Minimum: -40°C (ambient) Height: 45.5mm (1.79") Typical: 85°C - 95°C (base) Weight: 47g Maximum: 100°C (base)

Electrical Wattage: 7.5W Power factor: 0.92

Voltage: 12V +/- 1.2V

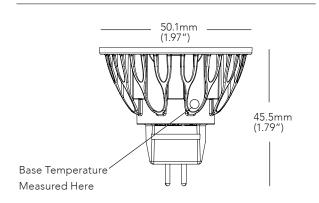
Frequency: 50/60Hz

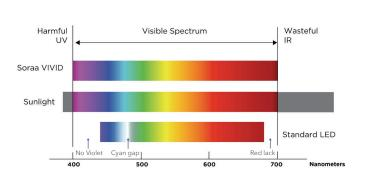
Dimming and Flicker

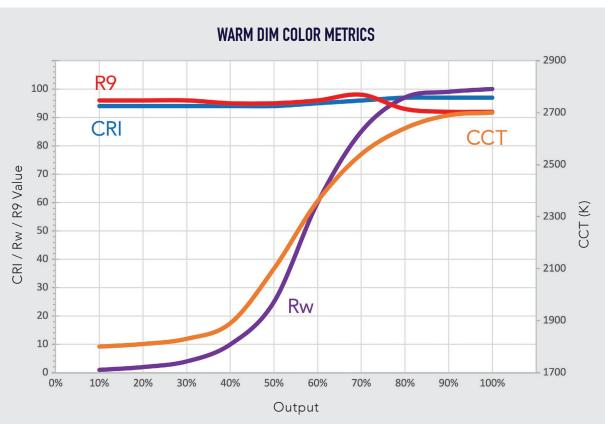
Dimmable to <20% Flicker Index: 0.01 Percent Flicker: 2%

DIMENSIONS

COLOR RENDERING







SORAA VIVID-warm dim shifts to pleasing, warm hues, as light intensity decreases, maintaining high color quality.

25 DEGREE BEAM

36 DEGREE BEAM

Beam Dia at 50% CBCP (ft)	Field Dia at 10% CBCP (ft)	Foot-candles (% of CBCP)		Beam Dia at 50% CBCP (ft)	Field Dia at 10% CBCP (ft)	Foot-candles (% of CBCP)
1.3	2.2	11.1%	3′	1.9	3.3	11.1%
2.7	4.4	2.8%	6'	3.9	6.5	2.8%
4.0	6.6	1.2%	9'	5.8	9.8	1.2%
5.3	8.7	0.7%	12'	7.8	13.0	0.7%
6.7	10.9	0.4%	15'	9.7	16.3	0.4%

Note: Footcandles may be calculated by multiplying the CBCP of the desired model number by the percentage in the tables above

SPECIFICATIONS BY MODEL NUMBER* SORAA LED MR16 7.5W WARM DIM

Model #	Product Code	CCT (K, full power)	Beam Angle	CBCP (Cd)	Halogen Equivalent	Total Flux (Lm)	Efficacy (Lm/W)	McA
VIVID SERIES								
SM16-07-25DM-927/918-01	06619	2700K	25	2050	50	410	55	3
SM16-07-36DM-927/918-01	06621	2700K	36	980	50	410	55	3
SM16-07-25DM-930/918-01	06623	3000K	25	2150	50	430	57	3
SM16-07-36DM-930/918-01	06625	3000K	36	1030	50	430	57	3

CCT: Correlated Color Temperature McA: White Point Accuracy in McA step

^{*}Specifications are at stable warm operating conditions (25°C ambient)

