Project	Catalog #	Туре	
Prepared by	Notes	Date	



🖌 Interactive Menu

- Order Information page 2
- Additional Resources page 2
- Wiring Diagrams page 3
- Connected Systems page 4
- Product Warranty

Top Product Features

- Air-gap switch ensures no leakage current to load
- Selectable built-in light level sensor
- NEMA WD7 Guide robotic method utilized to verify coverage patterns
- Additional pushbutton with light/fan graphic included
- LED Rated

Dimensional and Mounting Details

Greengate

ONW-D-NeoSwitch

Dual Tech/Dual Relay Wall Switch Sensor (Neutral Required)

Typical Applications

Office • Small Conference Rooms • Lunch/Break Rooms • Classrooms • Restrooms (1-2 Stalls) • Lounges • Waiting Rooms • Closets • Storage Areas

Product Certification

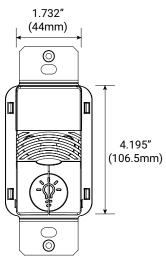


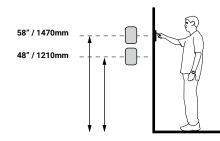
Product Features





Scale or Mounting Height









Order Information

SAMPLE ORDER NUMBER: ONW-D-1001-DMV-N-W

One single gang wallplate included

Catalog Number

Catalog Number	Ratings	Coverage	Voltage	Color
ONW-D-1001-DMV-N- * (*-W, V, LA, G, B, R)	Incandescent: 0-800W @ 120V Fluorescent: 0-1200W @ 120V Fluorescent: 0-2700W @ 277V Max Load/Relay	180°; 1000 sq. ft.	120/277 VAC, 50/60 Hz	W=White, V=Ivory, LV=Light Almond, G=Gray, B=Black, R=Red
				Notes Not all colors are available in stock and some color options may have extended lead times.

Product Specifications

Technology

· Passive Infrared (PIR) and Ultrasonic (US) technology

Mechanical

Mounting Plate/Strap Dimensions: 4.195" H x 1.732" W (106.55mm x 44mm) Product Housing Dimensions: 2.618" H x 1.752" W x 1.9" D (66.5mm x 44.5mm x 48.26mm)

Environment:

- Operating temperature: 32°F to 104°F (0°C to 40°C)
- Relative humidity operating: 20% to 90% non-condensing
- For indoor use only

Housing: Durable, injection molded housing. ABS resin complies with UL 94V-0 **Mounting:** Fits in a standard 3.5" deep back box Can be mounted in multiple gang back box Refer to NEC box calculation for properly sized mounting box

Electrical

Electrical ratings (per relay):

- 120 VAC
 - Incandescent / Tungsten max load: 6.7 amps, 800W, 50/60 Hz
- Fluorescent / Ballast max load: 10 amps, 1200W, 50/60 Hz
- Electronic Ballast (LED): 3A
- Motor Load: 1/4 HP @ 125 VAC
- 277VAC
 - Fluorescent / Ballast max load: 9.8 amps, 2700W, 50/60 Hz
 - Electronic Ballast (LED): 3A
- Ballast compatibilty:

LED loads

Magnetic and Electronic ballasts

Overview

Hardware Specifications

- LED Indicators:
 - Red LED = PIR detection
 - Green LED = Ultrasonic detection; Green LED acts as EcoMeter or nightlight locator

Controls and Performance

Time delays:

- Self adjusting 15 seconds/test (10 min. Auto)
- Selectable 5, 15, 30 minutes
- Coverage:
- Major motion: 36' x 30'
- Minor motion: 20' x 16'

Light sensing level:

0 to 200 foot candles

Standards/Ratings

- cULus Listed Energy Management Equipment (UL916)
- FCC Compliant
- RoHS Compliant

Warranty

Five year warranty standard

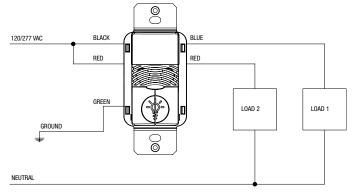
The Dual Technology Dual Relay Occupancy Sensing Wall Switch is a motion sensing lighting control and conventional wall switch all-in-one that is used for energy savings and convenience. The unit contains two relays that allow the control of two separate loads. It does not require a neutral wire for installation making it ideal for retrofit applications.

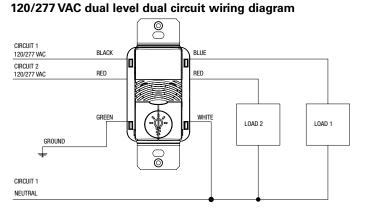
The ONW-D-1001-DMV combines Ultrasonic (US) and Passive Infrared (PIR) sensor technologies to monitor a room for occupancy to deliver maximum energy savings and ensure the greatest sensitivity and coverage for tough applications without the threat of false triggers. PIR is used to turn the lights ON and then either or both technologies are used to keep the lights ON. In Automatic On Mode, the lights turn ON when a person enters the room. In Manual On Mode, the lights are turned ON by pressing the universally recognized light icon pushbutton. Each relay can be set independently to Automatic or Manual On Mode. The sensor includes self-adaptive technology that continuously self-adjust sensitivity and time delay in real-time, maximizing the potential energy savings that are available in the particular application.



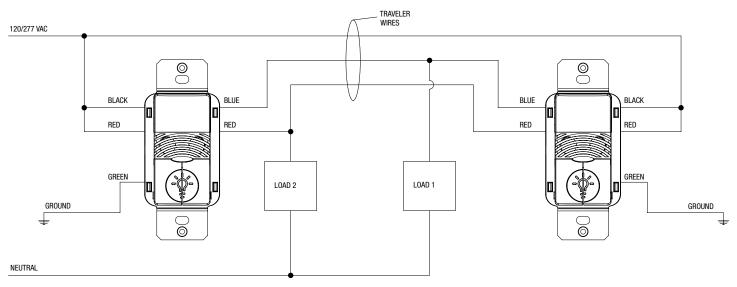
Wiring Diagrams

120/277 VAC dual level single circuit wiring diagram

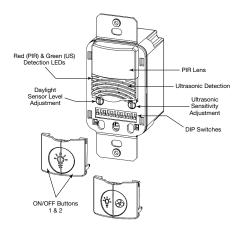




Three-way wiring diagram: Lights will turn OFF automatically when sensor that detected motion last, times out.



Controls



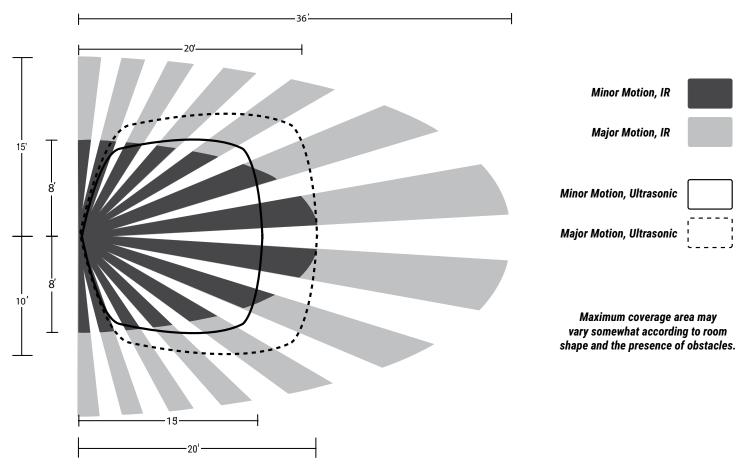
DIP Switch	Time	Delay	Activation			PIR Sensitivity		Walk-Through Mode		EcoMeter		Override		Bathroom		Relay Swap		Daylighting				
		1	Relay	1	Relay 2	2	<u> </u>			•					-				Relay 1		Relay	ay 2
	1	2		3		4		5		6		7		8		9		10		11		
Auto*	•	•	Auto	•	Auto	v	Fu	v	Disable	•	Enable	v	Disable	•	Disable	v	Normal	v	Disable	v	Disable	
5 Minutes	▼		Manua		Manua	۸	50%		Enable		Disable		Enable		Enable		Swap		Enable		Enable	
15 Minutes		•																				
30 Minutes							Г					\sim	\sim		\sim	\sim	<u>v</u>					
)efault = [ļļ	ax-Disabled ▼ Enabled ▲ 4 5 6 Time Delay 1 Auto ▼ 5 min. ▼		0 7				DIP Swi	tches		

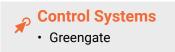


Greengate

ONW-D-NeoSwitch

Field of View







Cooper Lighting Solutions 1121 Highway 74 South Peachtree City, GA 30269 P: 770-486-4800 www.cooperlighting.com

© 2021 Cooper Lighting Solutions All Rights Reserved. Specifications and dimensions subject to change without notice.